

INDIANA UNIVERSITY CONFERENCES

## Poster Presenter Training for Beyond Boundaries – Indiana Academies Symposium

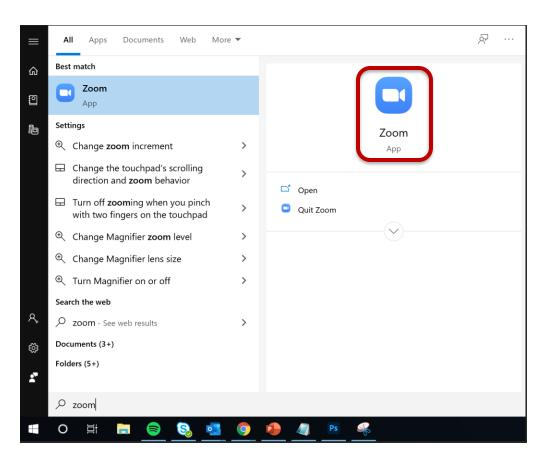
#### **Brief Overview**

- 1. Opening & Updated Zoom
- 2. Settings prior to Recording
- 3. Recording and Uploading
- 4. Whova, Poster Profile
- 5. Questions

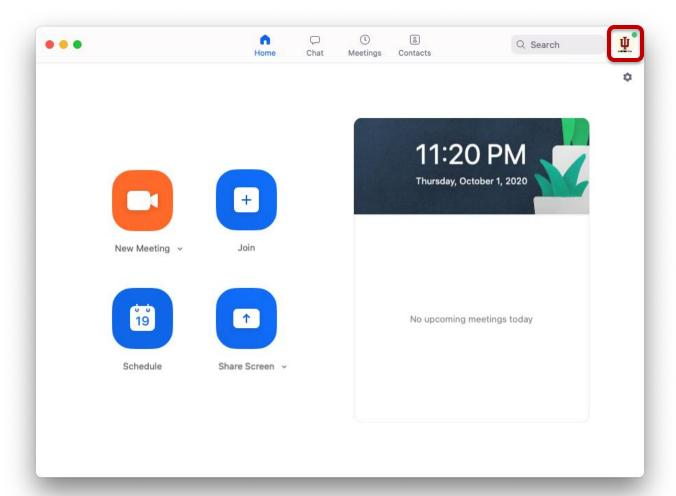


## Opening and Updating Zoom

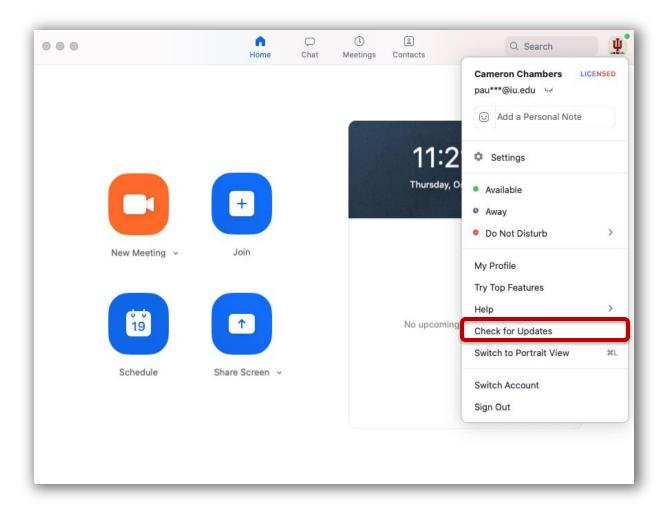
- To sign up for a Zoom account: https://zoom.us/signup
- To download Zoom: https://zoom.us/download







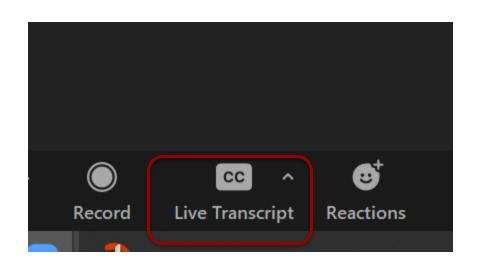


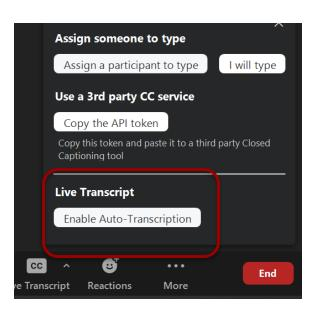





## **Settings Prior to Recording**

## **Closed Captioning**

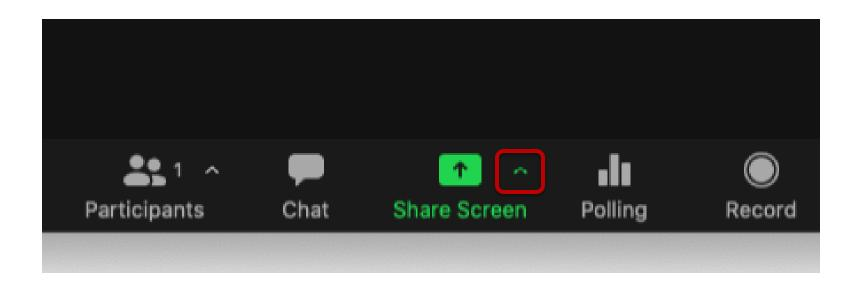






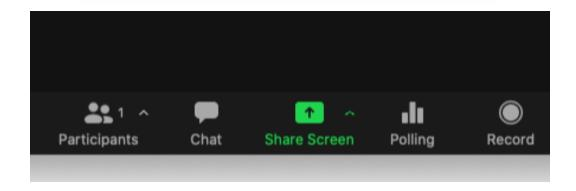




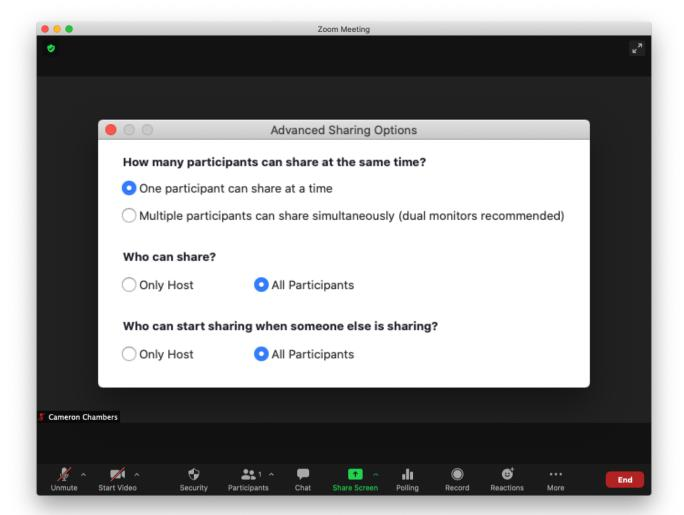




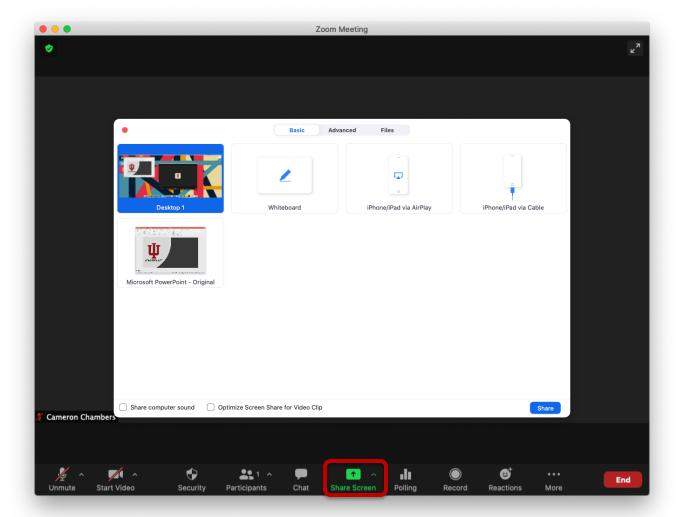
One participant can share at a time
 Multiple participants can share simultaneously
 Advanced Sharing Options...



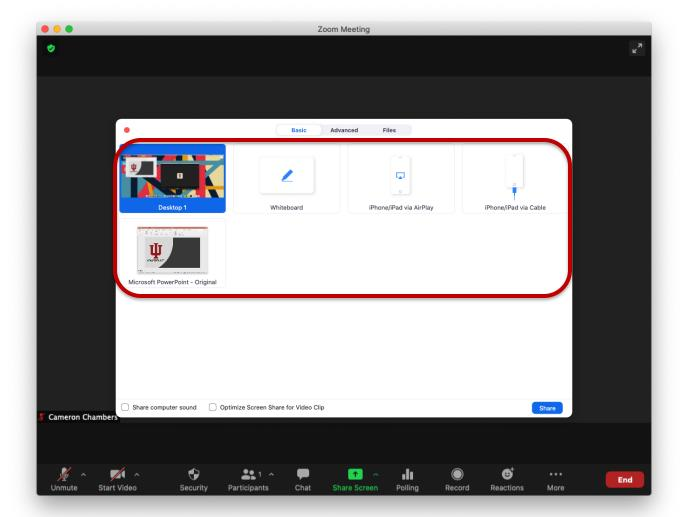




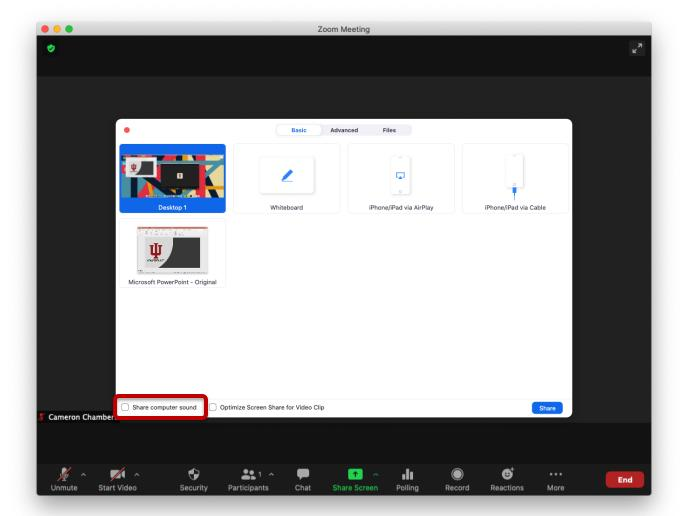




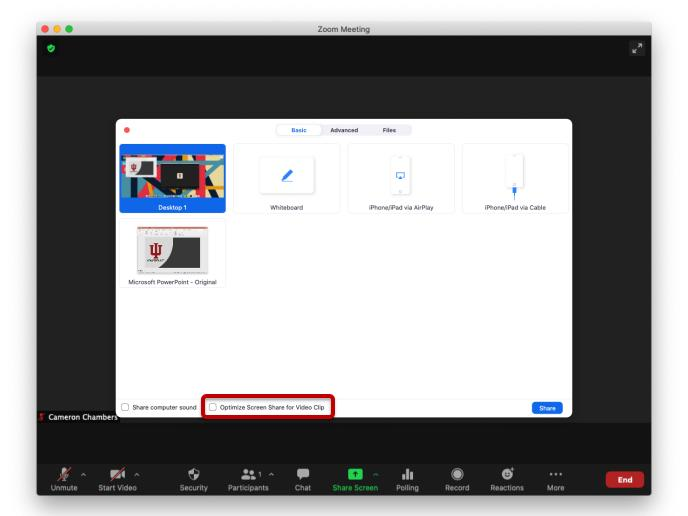








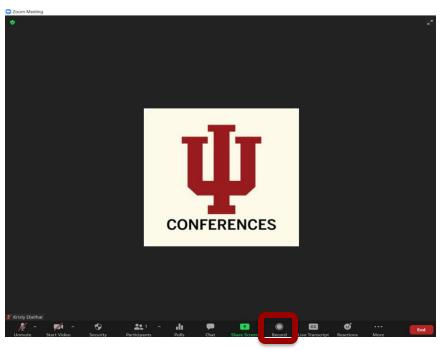






## Recording and uploading

### Recording on Zoom





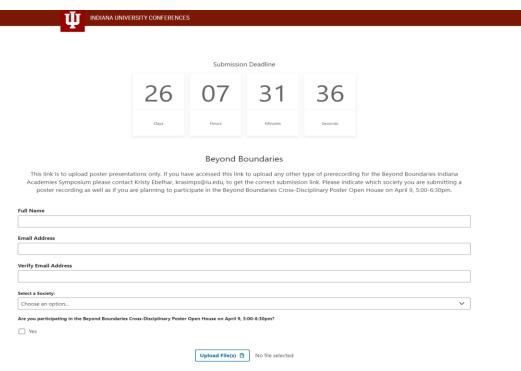
You may choose to record to either option. We recommend "Record on this Computer".

Once you have recorded you have a couple of options.

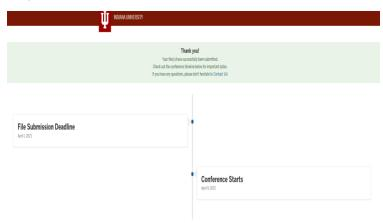
- You can upload your recording to https://go.iu.edu/3DIQ and my team will take care of uploading it into Whova.
- 2. You can upload the recording to your Poster profile directly.



## Uploading to IU Conferences drive <a href="https://go.iu.edu/3DIQ">https://go.iu.edu/3DIQ</a>



You will click the link and then fill in the requested information. Once you've chosen the files to upload you will click the green submit button at the bottom. Upon successful submission you will see this screen.

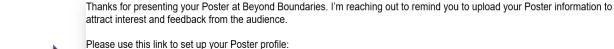




## Virtual Platform, Whova

#### Whova, Poster Profile

- 1. You will receive an email, from Kristy Ebelhar. Subject: Time to set up your Poster at Beyond Boundaries
- 2. There will be a link listed that you will click on to go and create your poster.





https://whova.com/xems/engage/artifact/beyon2 202104/njpqhkqftw846/

Here are a few recommendations:

- Upload a cover photo for your Poster (recommendeddimensions: 1000px by 600px)
- · Upload a demo video of your Poster

The information you upload will be available to attendees through our online event platform, Whova. You can update the form as many times as needed. If you have any questions, feel free to let me know. Again, I greatly appreciate your participation.

Sincerely,

**Beyond Boundaries** 

#### **Creating Your Whova Poster Profile**



#### How to Submit a Poster on Whova



Р	h	0	t	0	S

Cover Photo \*

Click to add an image



#### **Photos**

Cover Photo \*

#### Click to add an image

Recommended image dimensions: 700px x 210px (Max 1000px x 1000px)



Can be used to highlight this Poster

**Photos** 

Upload

Maximum 50 photos with 10 MB file size limit

#### Poster Presentation

Recorded Video

Add Recorded Video

PDF

Upload Document

Maximum 2 handouts with 10 MB file size limit

#### **Primary Contact**

Kristy Ebelhar (krasimps@iu.edu)

#### **Additional Presenters**

You can invite additional presenters who will help manage the Poster.

Note: Additional presenters must be on the attendee list in order to be invited. If you encounter any problems with inviting, please contact the organizer directly.

+ Add Presenter

# Questions? Please email Kristy Ebelhar, krasimps@iu.edu

